
## GRADUATE EMPLOYMENT AND LABOUR MARKET 2019



POLITECNICO MILANO 1863 CareerService



## **GRADUATE EMPLOYMENT AND LABOUR MARKET 2019**

## FOREWORD

## SURVEY METHODOLOGY

## **OVERVIEW**

Italian Master of Science graduates 1 year from graduation A comparison: Italian MSc graduates, international MSc graduates

## IN DETAIL

Time to enter the job market Contractual aspects Work context Satisfaction with studies

## FOCUS BY AREA

Architecture Design Engineering

	5
	7
	8
	10
iduates and BSc graduates	16
	18
	20
	22
	24
	26
	28
	36
	44



Studying at Politecnico di Milano is a guarantee of stable employment and fast inclusion in the labour market. Numbers do not lie, as it appears clearly from the latest employment survey and the data collected in this publication. A positive result for our students. Over 40,000 students who, despite a very competitive international education scene, still choose our university. Their interest and commitment is what we wish to nurture in our classrooms and we are proud that employers recognize and appreciate its value. We work every day in close contact with these companies to improve the educational offer and make it more responsive to the country's need for innovation.

For the fifth consecutive year, the employment rate of the Master of Science graduates at Politecnico has increased. According to the latest survey, 94% of graduates find work within a year from the end of their studies, compared to 91% of five years ago. But there is more: over 90% of graduates find a job that is in line with their degree within 6 months from graduation. In addition to being employed, our graduates are also satisfied: if they were to go back, almost 90% would still choose Politecnico di Milano.

It is this sense of belonging and open dialogue that allows us to grow. For this reason, we monitor the careers of our Alumni 3 and 5 years after graduation. To verify over time the return of investment in studying at Politecnico; to analyse the strength of the skills acquired at university and applied in the world of work; to create a great community that values talent and that, today more than ever, is by our side in supporting the projects of the university.

Ferruccio Resta Rector Politecnico di Milano



## SURVEY METHODOLOGY

Every year Politecnico di Milano carries out an employment survey on graduates one year after degree completion, in order to verify the effectiveness of the educational path in the world of work and to address the right professional guidance purposes.

## **SAMPLE OF ITALIAN BACHELOR GRADUATES OF 2017**

There are 1,789 graduates with a Laurea (Bachelor) who chose not to continue their studies in 2017 (29% of total BSc graduates). 1,387 (Males 66%; Females 33%) people answered the survey. The response rate was 77%

## **SAMPLE OF ITALIAN MASTER GRADUATES OF 2017**

There are 3,923 graduate students who obtained a Laurea Magistrale (Master) in 2017. 3,039 (Males 64%; Females 36%) people answered the survey. The response rate was 77%

## **SAMPLE OF INTERNATIONAL MASTER GRADUATES OF 2017**


There are 1,070 graduates who obtained a Laurea magistrale (Master) in 2017. 669 (Males 55%; Females 45%) people answered the survey. The response rate was 62%.

This survey was made at the beginning of 2019 through mixed method (CAWI: online and CATI: phone). Graduates were asked to answer a multiple choice questionnaire of about 20 questions.

## LEGEND:

• Starting from +2% compared to the 2018 survey Starting from -2% compared to the 2018 survey

# OVERVIEW



## **ITALIAN MSc GRADUATES 1 YEAR FROM GRADUATION**

OYED, **92%** FIN OB WITHIN 6 MONTHS A

## 83% ARE EMPLOYEES

For the fifth consecutive year, the employment rate of Master of Science graduates of Politecnico di Milano has increased. According to the latest survey, 94% of graduates find a job within a year from the end of their studies, compared to 91% of 5 years ago. Compared to last year's survey, employment has increased by 1%.

It should be noted that the majority (92%) of MSc graduates is employed already six months from graduation. Among them, almost 30% found a a job that is consistent with their degree even before graduation day.

## HAVE A 53%

Among the employees, that represent the majority (83%) of recent graduates who are engaged in work, over 50% hold a permanent work contract. This number has risen by 6 percentage points compared to the previous year.

12 months after graduation, a recent graduate from the Politecnico earns an average of 1500 net euros per month, a figure that is quite stable compared to the previous survey (+49 euros).





## **ITALIAN MSc GRADUATES 1 YEAR FROM GRADUATION**



# 95% ARE EMPLOYEES IN THE PRIVATE SECTOR

Almost all graduates of Politecnico di Milano work in the private sector, mainly in Italy (88%). The number of Italian graduates who decide to work in Italy has increased by 1 percentage point.


## 88% WORK IN ITALY

Small and medium-sized companies have hired more than half of the Italian Master graduates, although this figure (60%) is slightly decreasing (-5%), in favour of medium-large companies





## ITALIAN MSc GRADUATES 1 YEAR FROM GRADUATION



# 88% WOULD CHOOSE THE POLITECNICO AGAIN

84%

## 90% **HAVE A JOB THAT FITS** WITH THEIR STUDIES

Recent graduates are very satisfied with their choice to study at Politecnico di Milano. Regardless of employment status, 88% of MSc graduates would enrol again in a study program of the university. Among those who are employed, satisfaction with the chosen study program (+3%) and its ability to prepare for current employment (+1%) has increased compared to the previous survey.



## **ARE SATISFIED WITH THEIR STUDIES**

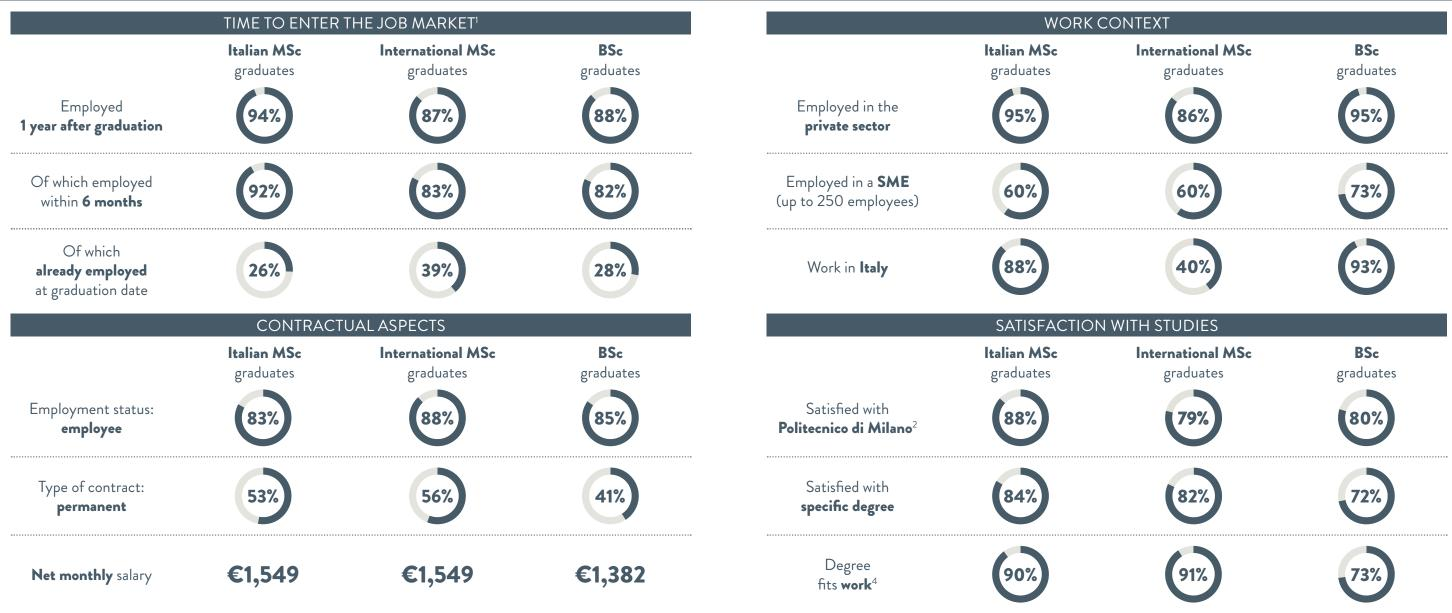


**OVERVIEW** 

carry out their job, they need their qualification or an equivalent one

### IN DETAIL

## A COMPARISON: ITALIAN MSc GRADUATES, INTERNATIONAL MSc GRADUATES AND BSc GRADUATES




 $^{1}\,\mbox{lncluding graduates who found a job in line with their studies before graduation}$ 

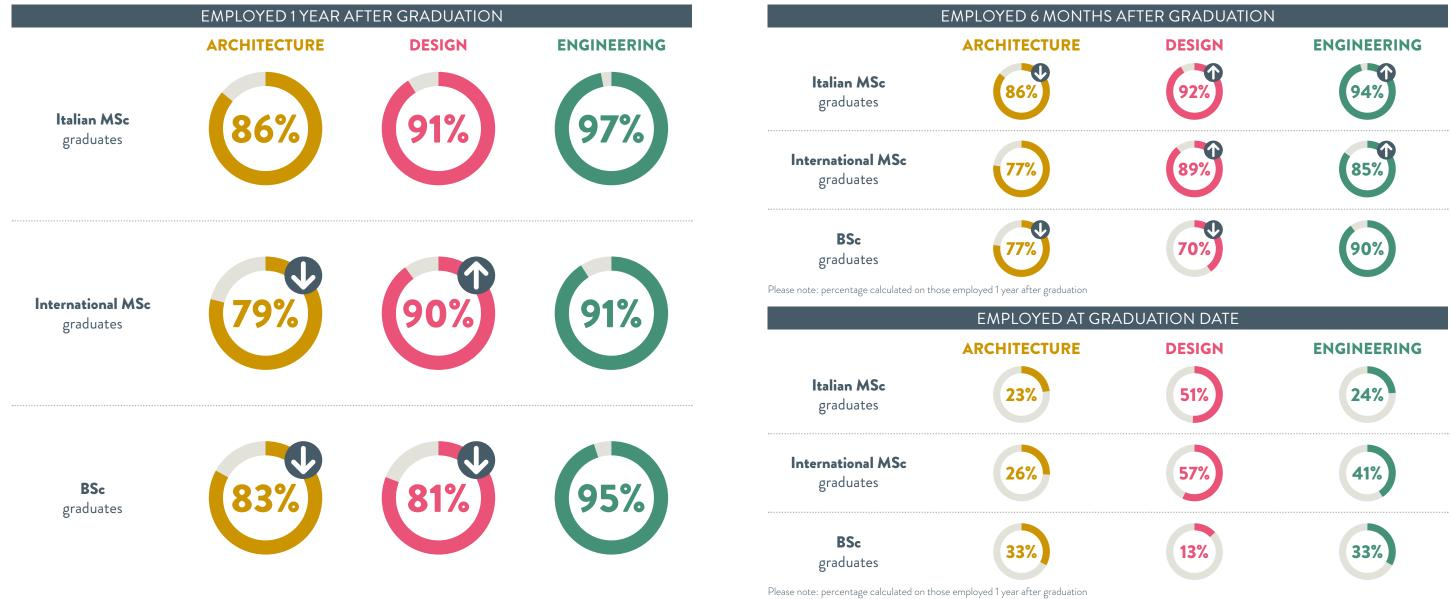


<sup>2</sup> Percentage of graduates who would enrol again at the Politecnico; <sup>3</sup> Education and training acquired at the university is adequate for the current job; <sup>4</sup> In order to

# IN DETAIL



## TIME TO ENTER THE JOB MARKET

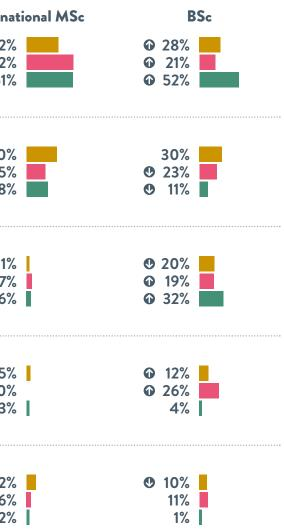


## CONTRACTUAL ASPECTS

	EMPLOYMENT STA	TUS: EMPLOYEE			TYPE OF	CONTRACT
	ARCHITECTURE	DESIGN	ENGINEERING		Italian MSc	Internat
<b>Italian MSc</b> graduates	47%	83%	93%	Permanent	<ul> <li> <b>●</b> 27% </li> <li> <b>40%</b> </li> <li> <b>●</b> 57% </li> </ul>	<ul> <li>42%</li> <li>62%</li> <li>61%</li> </ul>
<b>International MSc</b> graduates	74%	88%	95%	Fixed-term	• 32% 22%	40% ♥ 25%
<b>BSc</b> graduates	66%	83%	95%		● 15%	<b>@</b> 28%
	NET MONTHI	YSALARY		Apprenticeship	12%	<ul><li>1%</li><li>7%</li></ul>
	ARCHITECTURE	DESIGN	ENGINEERING		<b>•</b> 22%	<b>6</b> %
<b>Italian MSc</b> graduates	<b>€1,199①</b> <sup>+€11</sup>	<b>€1,3810</b> <sup>+€32</sup>	<b>€1,663</b> 0 <sup>+€45</sup>	Internship	• 17% 9%	• 5% 0%
International MSc graduates	€1,181 ⊕ €268	<b>€1,6680</b> <sup>+€121</sup>	€1,721⊕-€25		2%	3%
<b>BSc</b> graduates	<b>€1,233●</b> <sup>-€68</sup>	<b>€1,180</b> 0 <sup>+€44</sup>	€1,534 <b>0</b> <sup>+€17</sup>	<b>Other</b> <sup>1</sup>	<ul> <li>12%</li> <li>3%</li> <li>4%</li> </ul>	<ul> <li>12%</li> <li>6%</li> <li>2%</li> </ul>
U U				'project-based; occasional collaboratic	n	
				Architecture 📕 Design 📕 Engin	eering	

### **FOCUS BY AREA**

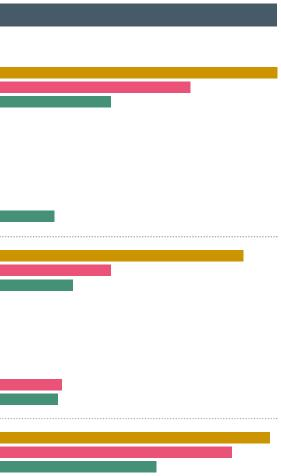
### T



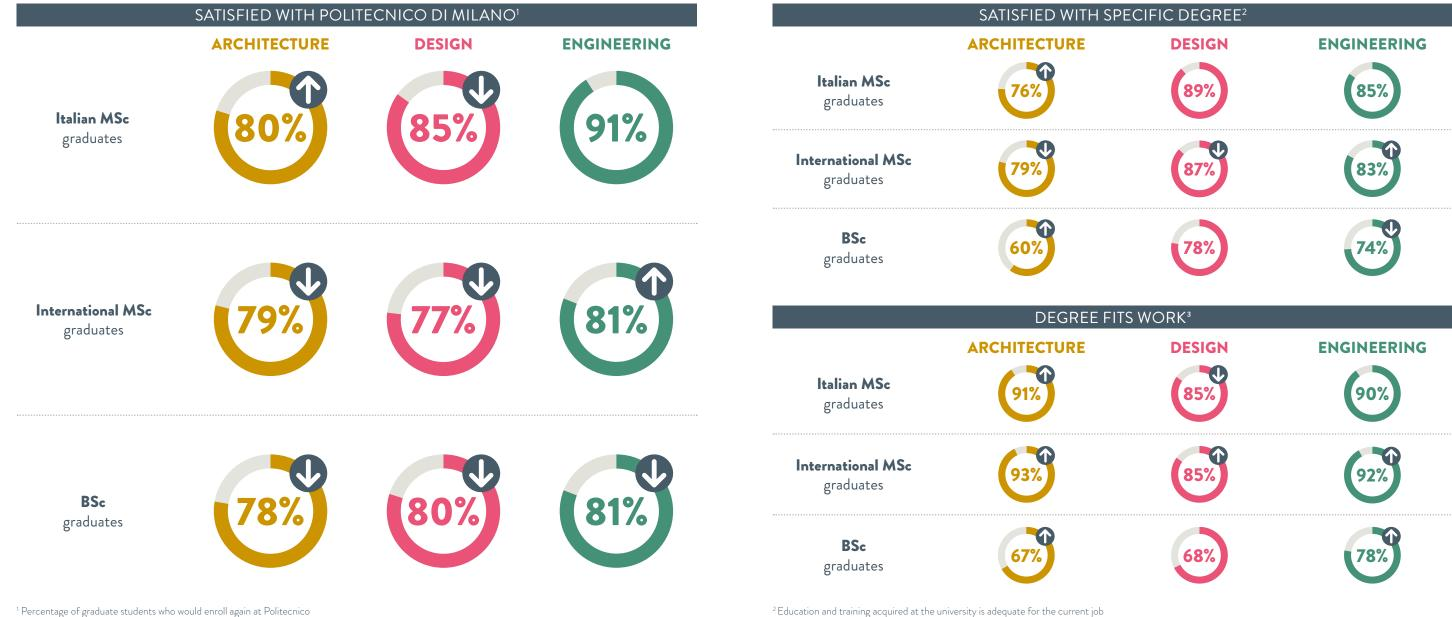
## WORK CONTEXT

	EMPLOYED IN THE F	PRIVATE SECTOR				COMPANY SIZE
	ARCHITECTURE	DESIGN	ENGINEERING		EMPLOYEES	6
<b>Italian MSc</b> graduates	91%	96%	95%		1-250	<ul> <li><b>0</b> 94%</li> <li><b>0</b> 71%</li> <li><b>0</b> 50%</li> </ul>
International MSc	84%	89%	85%	<b>Italian MSc</b> graduates	251-1000	4% 11% 15%
graduates					+1000	2% • 18% • 35%
<b>BSc</b> graduates	86%	94%	98%		1-250	85% ● 50% ● 49%
	WORK IN ARCHITECTURE	ITALY DESIGN	ENGINEERING	International MSc graduates	251-1000	9% • 13% • 15%
<b>Italian MSc</b> graduates	86%	90%	88%		+1000	6% 37% 36%
International MSc	33%	43%	43%		1-250	● 92% ● 82% 62%
graduates				<b>BSc</b> graduates	251-1000	2% 11% 15%
<b>BSc</b> graduates	93%	93%	93%		+1000	6% 7% 23%
6					+1000	23%

Architecture Design Engineering




## SATISFACTION WITH STUDIES



<sup>3</sup> In order to carry out their job, they need their qualification or an equivalent one

# ARCHITECTURE

Architecture and Urban Design Architectural Design and History Architecture - Built Environment - Interiors Progettazione dell'Architettura Sustainable Architecture and Landscape Design Architettura - Architettura delle Costruzioni Urban Planning and Policy Design Urban Planning and Policy Design



1.10

INTERNATIONAL

**MSc GRADUATES** 

## ARCHITECTURE

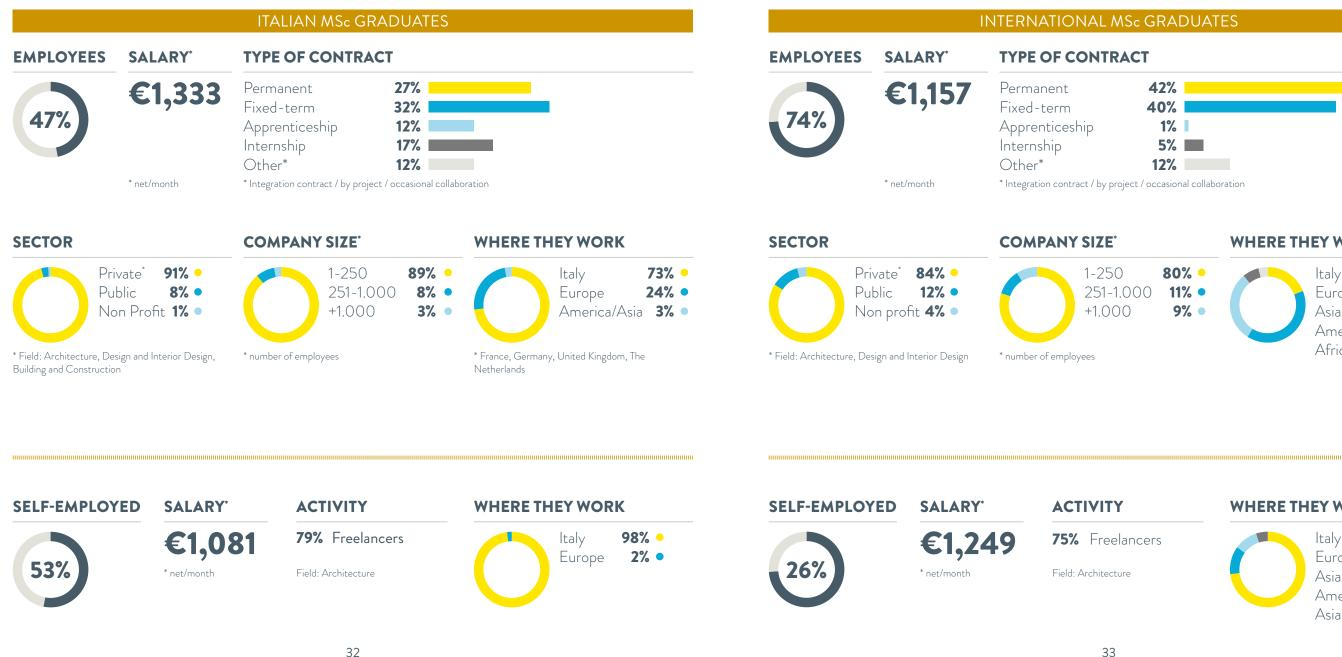
## EMPLOYED 1 YEAR AFTER GRADUATION

## ITALIAN MSc GRADUATES

## FOCUS BY AREA



## ARCHITECTURE



### FOCUS BY AREA

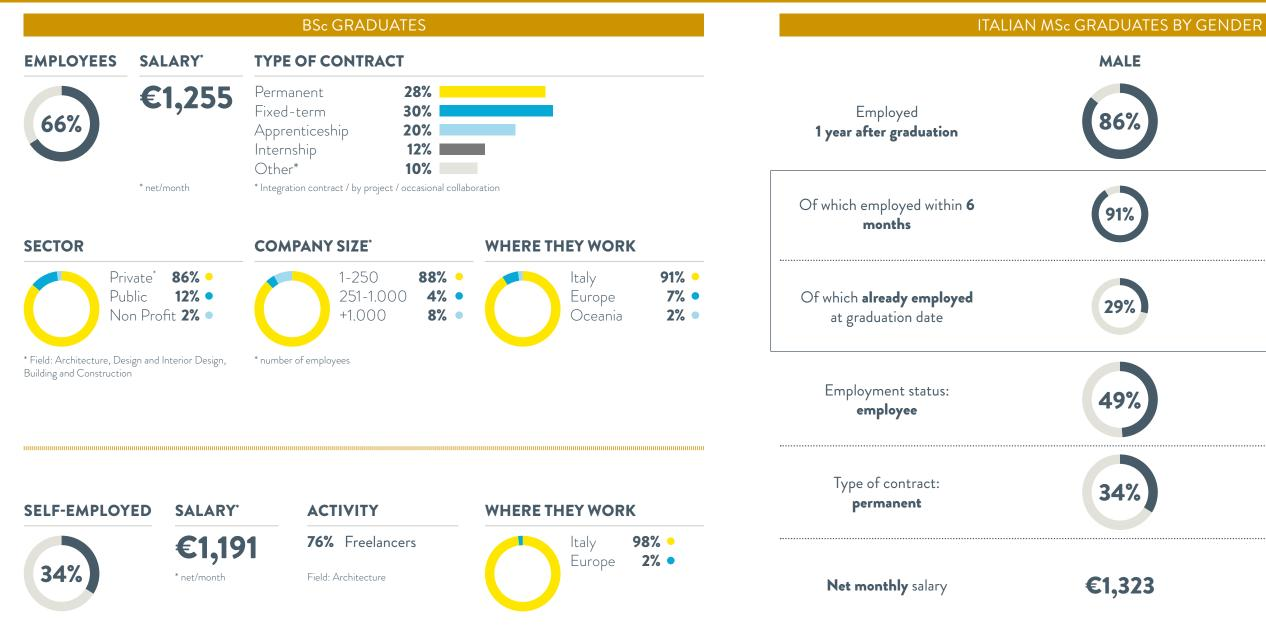
## WHERE THEY WORK

19%	•
40%	•
30%	
7%	
4%	
	19% 40% 30% 7% 4%

## WHERE THEY WORK

Italy	73% •
Éurope	12% •
Asia	10% 🔍
America/	<b>5% •</b>
Asia	

## ARCHITECTURE



### **FOCUS BY AREA**



FEMALE












# DESIGN

Communication Design Design & Engineering Design for the Fashion System Integrated Product Design Interior and Spatial Design Droduct Service System Design Design della Moda Design del Prodotto Industriale



## DESIGN

## EMPLOYED 1 YEAR AFTER GRADUATION



38



050

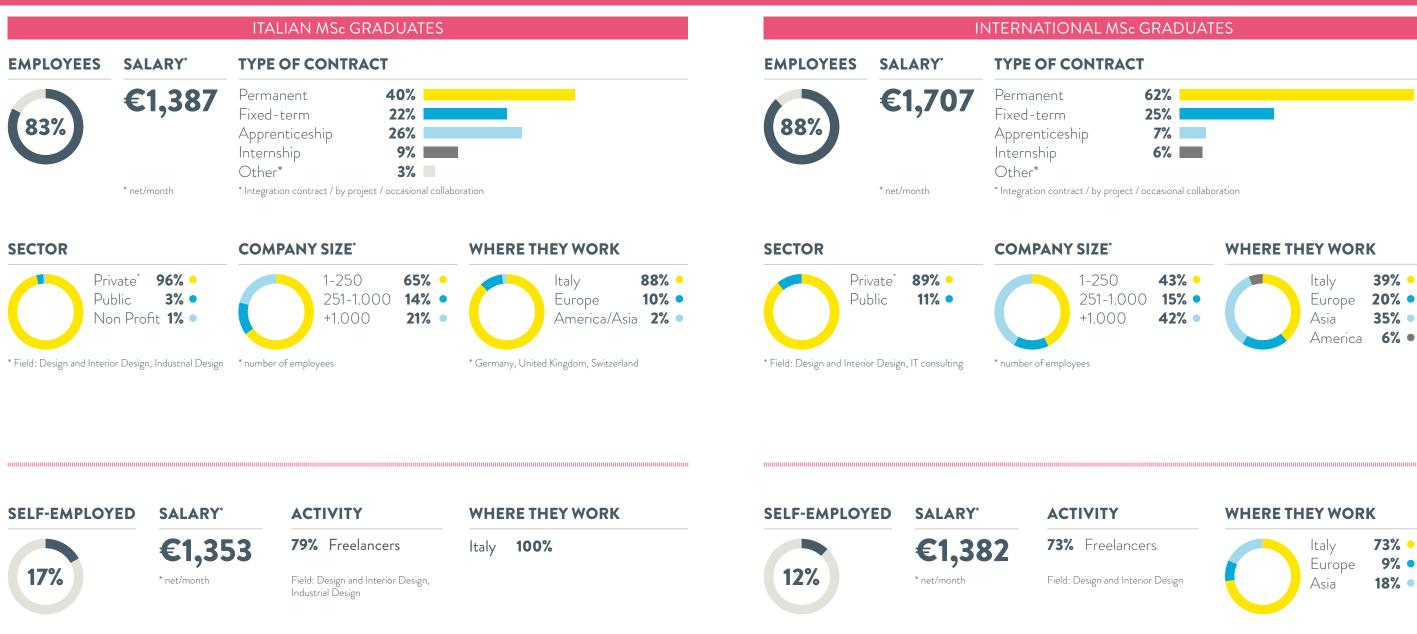
DDI

81%

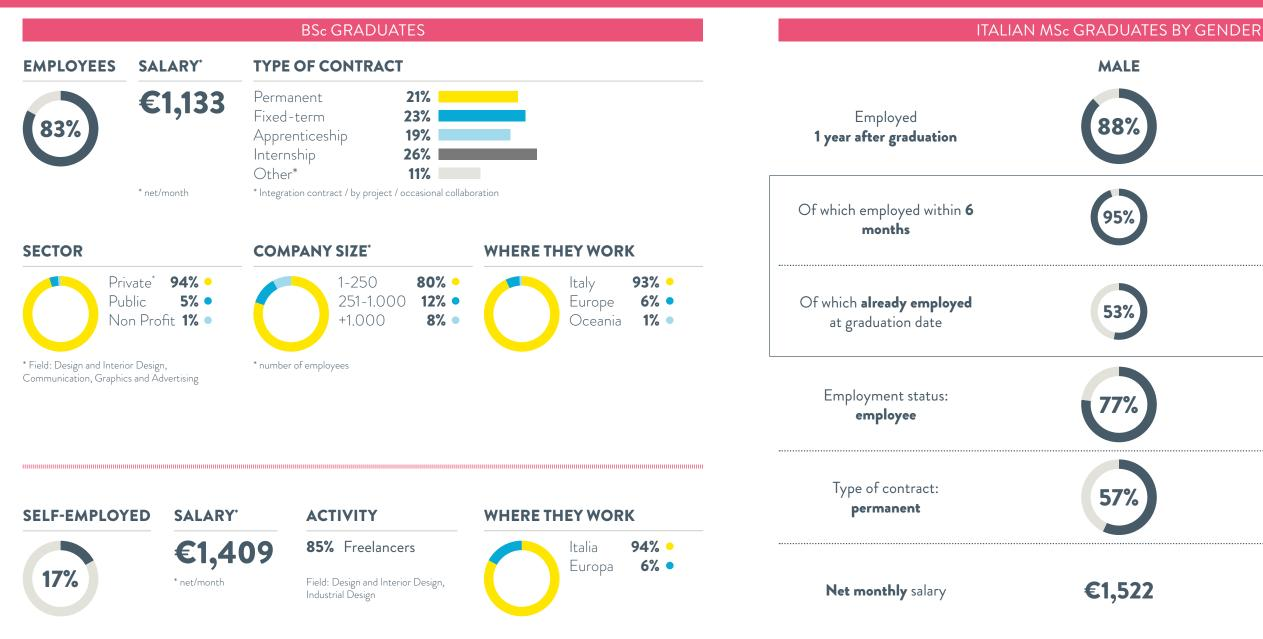


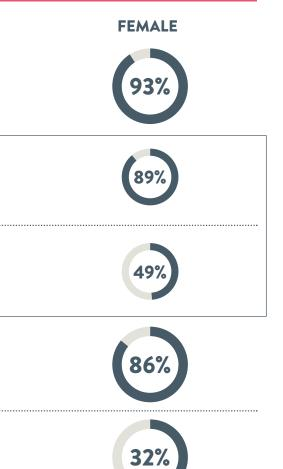


## DESIGN












# ENGINEERING

Ingegneria dei Sistemi Edilizi Materials Engineering and Nanotechnol



## EMPLOYED **1 YEAR AFTER** GRADUATION



Il Career

Bovisa, E

esperienze e i tuor studi e che potrai are per trovare un lavoro.

**NTERN** 

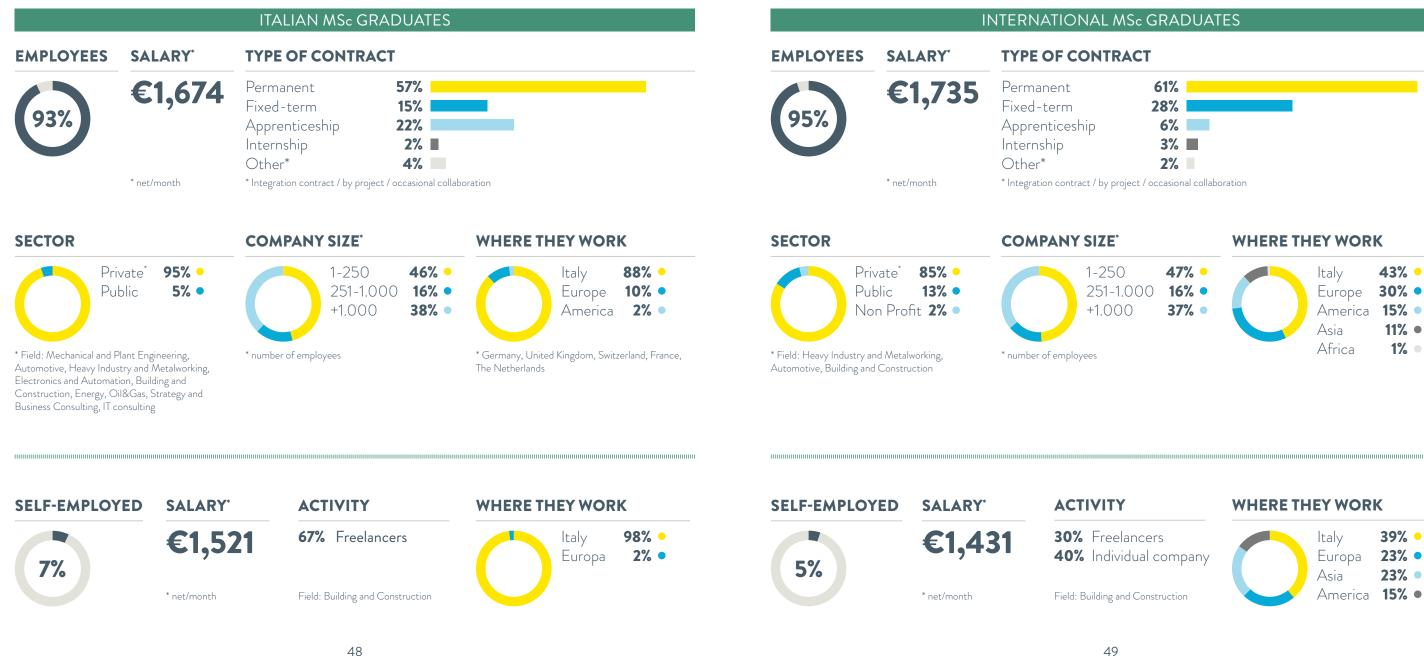


## **FOCUS BY AREA**

## BSc GRADUATES

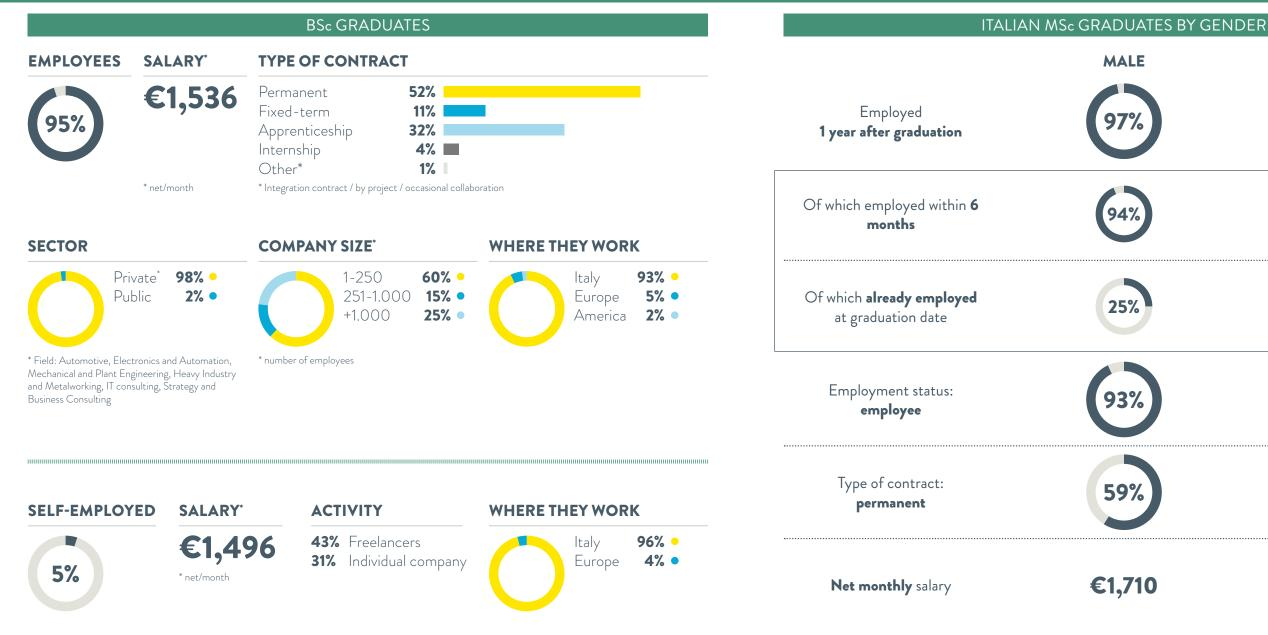


## ENGINEERING



	WHERE TH	IEY WOR	к
pany	$\bigcirc$	Italy Europa Asia America	39% • 23% • 23% •

## ENGINEERING















2019 Employment Survey of 2017 graduetes. The employment survey is carried out by the Career Service, in collaboration with the Assessment commission office and the Alumni Association of Politecnico di Milano.

STE UP

3

Printed in June 2019

